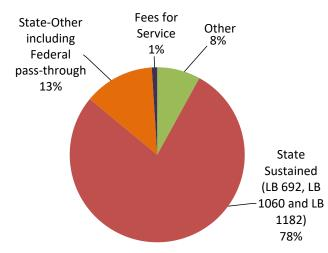
Local Health Department (LHD) 2016 Profile

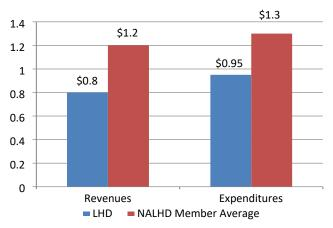


FINANCE

Sources of Local Health Department Revenues



Annual Local Health Department Revenues and Expenditures (in millions, FY 2016)



PUBLIC HEALTH PRIORITY AREAS SHARED BY LHDs ACROSS NEBRASKA

Local health departments act as communities' **Chief Health Strategists**—they mobilize community partnerships to identify and solve health problems and make **"The Good Life" a healthy one for all Nebraskans.**

- Chronic disease prevention (targeting heart disease, diabetes and obesity)
- Cancer prevention
- Access to healthcare and behavioral health services
- Injury and violence prevention
- Community mental health and wellbeing

LHD-SPECIFIC PUBLIC HEALTH PRIORITY AREAS included in their local Community Health Improvement Plan (CHIP)

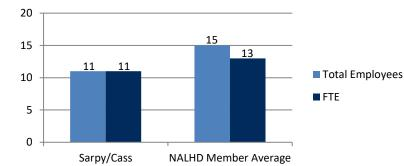
| | This LHD Acts as Chief Health Strategist | This LHD Provides This Service Directly |
|---------------------------------------|---|--|
| Behavioral and Mental Health | √ | \checkmark |
| Access to Health Care Services | \checkmark | \checkmark |
| Obesity (Nutrition/Physical Activity) | √ | \checkmark |

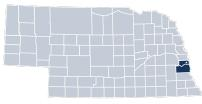


Local Health Department (LHD) 2016 Profile

LOCATION AND DEMOGRAPHICS

Total Number and Full Time Equivalent (FTE)





Sarpy/Cass Department of Health and Wellness is locally governed and serves 197,717 people in Cass and Sarpy counties.

About Sarpy/Cass Staff

Gender of Employees

- Male: 18%
- Female: 82%

Age of Employees

- 30-39:36%
- 40-49:28%
- 50-59: 36%

Race of Employees

- White: 82%
- African American: 18%

Ethnicity of Employees

• Non-Hispanic: 100%

Employee Turnover

- 1 Employee retiring in the next 5 years
- 4 Employees working here 5 years or more
- 1 Position lost in the past year due to funding cuts



| FTEs | Dedicated | to | Each | Category | |
|-------------|-----------|----|-------|----------|---|
| | Dealeated | | Lucii | cutegoi | 1 |

| | Sarpy Cass | NALHD Member AVG | | |
|--|------------|---------------------|--|--|
| Health Director | 1.0 | 0.98 | | |
| Senior Management | 0.5 | 0.88 | | |
| Mid-level Management | 1.0 | 1.35 | | |
| Program Coordinators | 2.75 | 3.17 | | |
| Licensed Professionals | 5.2 | 2.17 | | |
| Administrative Support | 0.0 | 2.2 | | |
| Program Staff, non-licensed | 0.0 | 1.66 | | |
| Community Health Worker | 0.0 | 0.95 | | |
| Environmental Health Coordinator | 0.5 | 0.17 | | |
| Dentist | 0.0 | 0.05 | | |
| Physician | 0.0 | 0.01 | | |
| Licensed Professionals could include: Registered Nurses, Dietitians, | | | | |

Licensed Practical Nurses, Hygienists, etc.

This LHD profile was developed by the Nebraska Association of Local Health Directors. Local and state level data was retrieved from a survey sent out on November 1, 2016 and completed by 14 out of 16 NALHD member LHDs. Population data was taken from the 2014 census estimate from the United States Census Bureau. For more information about this health department go to www.nalhd.org.